# Consecutive Interpreting Skills Note-taking

Tang Fang
GDUFS

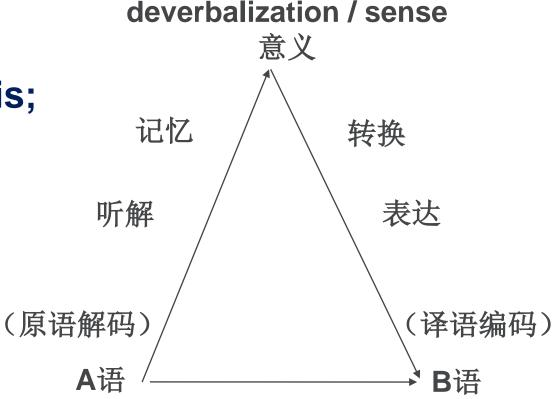
#### Four components of interpreting skills:

Listening & Analysis;

Memorization;

Transference;

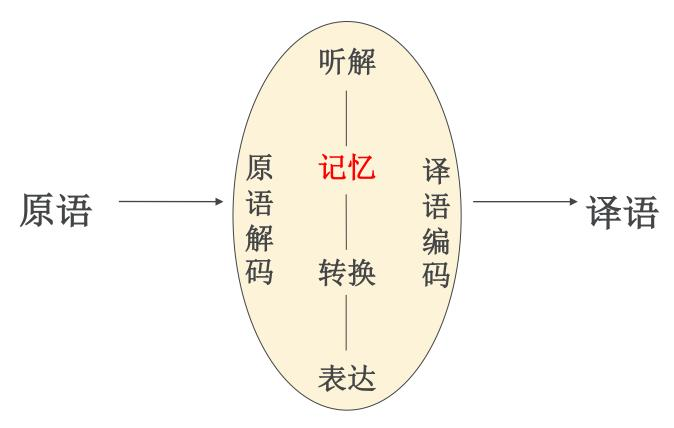
**Expresssion** 



The Process of Interpreting

#### Skills: More than the four components

working model of interpreting -- Multitasking



The skill of coordination of efforts (精力的协调)

## **Note-taking (NT)**

a crucial skill of consecutive interpreting

- Conceptual issues of NT
- Why take notes?
- What should be taken as notes?
- How to take notes?

# Why take notes?

- ◆ The length of the source text usually lasting for 3-5 minutes
- ◆ Figures, proper names, listing need exact transcoding (代码转换)
- Problems with memory: short-term memory fades easily

#### **Functions of note-taking**

- an aid to suplement memory
- clues for recalling
- help to visualize the structure of SL speech
- help to organize TL reproduction

#### What should be taken as notes?

Note ideas, not words! (Rozan, 1956)
 frame of meaning
 topical words; key words; logical links

- Note transcoding information!
- figures, proper names, listing

#### How do you take notes?

- What: <selectively> Note ideas, not words!
   topical words; key words; logical links
- How: <bri>driefly> Abbreciation & Symbols frequently occurring notions & words
- Layout:

verticality
left-hand margin

# **Abbreviation & Symbols**

The rule of thumb (Rozan)

Unless a word is short enough (4-5 letters), the interpreter should note it in an abbreviated form.

e.g.: "member" mem

arrows  $\uparrow \downarrow \rightarrow \leftarrow$ 

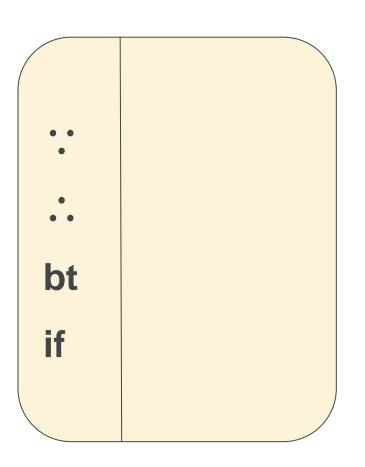
#### Organic symbols

 One symbol should be used as the root for several related symbols. For example, there is a system for noting verbs along with their tenses:

```
verb terms go go go↓ ↑go
going went will go
```

## **Using left-hand margins**

logical link markers
 structural markers



paragraphs 1,2,3 list numbering digressions question marks

# **Note-taking Practice 1**

# **Note-taking Practice 2**

#### **Guidelines for Note-taking:**

- Concentrate on meaning/ideas!
- Take notes selectively!
- Using organic symbols!
- Organize notes into some sort of logical form
- Note briefly: ideas  $\rightarrow$  key words  $\rightarrow$  abb. & symbols
- Write legibly. Notes are useless if you cannot read them later!
- If you are not understanding. STOP taking notes and LISTEN!

#### Sum-up:

- Conceptual issues of Note-taking
- why take notes?
- What should be taken as notes?
- How to take notes?